# Physical Security Practices



SCHOOL SAFETY ♦ BUSINESS SAFETY

**EVENT SAFETY** 

#### Purpose

Have a basic understanding of physical security and it's 3 pillars.

 To generally understand what minimums you should expect from your physical security team.

 Have a basic understanding of the best common practices for physical security on a school campus.

To understand your role as it relates to campus security.

#### Resources

- Rand Corporation Systems Approach to Physical Security
- ASIS Standards and Guidelines
- Department of Homeland Security: K-12 School Security
- School Safety and Security Measures
- School Administrators teaching Safety

#### What is Physical Security?

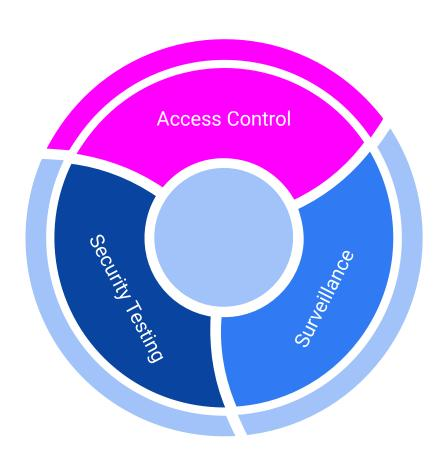
Physical security is the protection of people, property, and physical assets from actions and events that could cause damage or loss.

"Boring is good"

#### PILLARS OF PHYSICAL SECURITY



#### **Access Control**



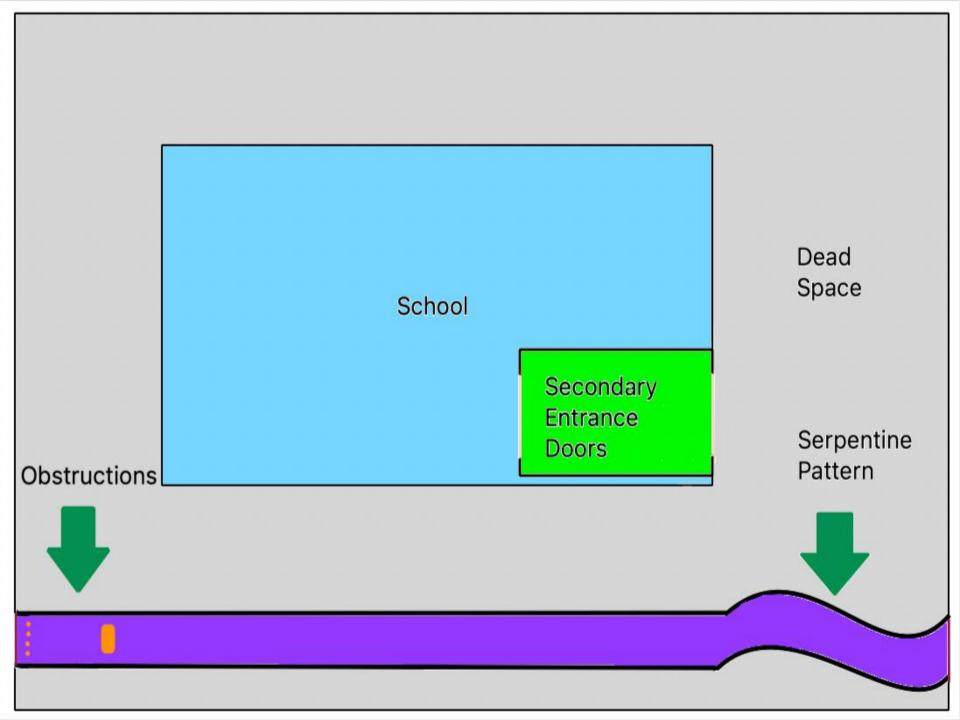
#### Structural Components

#### Exterior

 Fences, gates, dead space, locks, exterior doors, windows, entry/exit design, serpentine arrival, speed bumps, bollards, signage, etc.

#### Interior

 Locked doors, secondary entry doors at main entrance, signage for check in, lobby or waiting area, emergency exit only signs, etc.



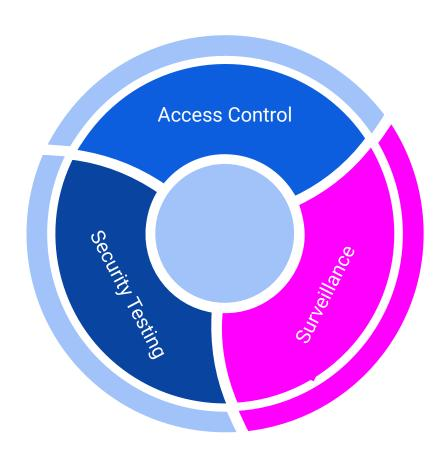
#### Systems

- Visitor management system
  - Displays visitor status on person
- Key fob or badge system for entry
- Automated attendance system
  - o Students, vendors, and staff
- Weapons abatement system
- Unauthorized visitor and contraband protocol
- Standardized single entry and separate single exit doors
- Door alarms
- Duress buttons

#### People

- Security personnel
  - o Internal, vendor, staff, volunteers
- Local police department
- Operations team
- School leadership
- Staff
- Parents
- Students
- Vendors
- Visitors

#### PILLARS OF PHYSICAL SECURITY



#### Structural Components

- Cameras
- Badge/fob readers
- Door/window and glass-break sensors
- Alarms
- PA system
- Phones
- Signage
- Dedicated security network
- 2-way speaker at gate entry
- Lighting

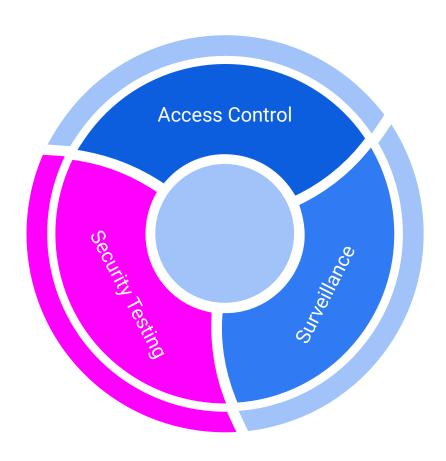
#### Systems

- Guard management software
  - Preferably one that has physical tags that can be placed around campus to verify rounds/tours
  - Also able to automate reports and compile aggregates
- Standard Operating Procedures
- Auditable management systems for entry and notification devices
- Push notifications
- Activity logs
- Schedules of events

#### People

- Security personnel
  - o Internal, vendor, staff, volunteers
- Local police department
- Operations team
- School leadership
- Staff
- Parents
- Students
- Vendors
- Visitors

#### PILLARS OF PHYSICAL SECURITY



#### Testing

- Drill
- Penetration testing ("Pen Test" or "Red Teaming")
- Drill
- Quarterly Review of SOPs
- Drill
- Equipment testing
- Drill
- Consistent staff training
- Drill

### Regarding testing...

... I think you get the point

#### People

- Security personnel
  - o Internal, vendor, staff, volunteers
- Local police department
- Operations team
- School leadership
- Staff
- Parents
- Students
- Vendors
- Visitors

So what does my security team do?

# Manage Execute

#### Best practices for security team structure

- There should be an onsite manager
- Team should have consistent oversight
- Full access to security management systems
- Provide consistent reporting
- Direct line of communication to a designated representative, as well as a secondary representative at the very least
- Familiarity with all staff and vendors
- Familiarity with students
- Have a feel for culture and events of the school community
- Have school pride

#### Best practices for daily security activities

- "Hard exterior, soft interior" mentality
- Be the first ones in, and the last ones out
- Any given point on campus should be visually and physically checked at least once per hour
  - o This includes perimeter walks to thoroughly investigate external status
- Visible to onlookers
- Record/report any "anomalies" each time they're seen
- Direct or assist in vehicular/pedestrian traffic control
- Be integral to arrivals and dismissals
- Be the first to challenge anything out of the ordinary

#### There is a small, but very important caveat

None of this works if the school treats the security program, infrastructure, and most importantly the team, as an afterthought.

The goal is not to insert security with the idea that it will solve all problems deemed necessary under their charge, but rather to integrate a cohesive robust security program into the community of the school as it exists overall.

## Thought experiment



## **Thought Experiment**



# Who is responsible for the success of a school security program?

You

#### Summary

We have a basic understanding of physical security and it's 3 pillars

We understand what to expect of our physical security team

 We know the common best practices for physical security on a school campus

We now know our role as it relates to school security